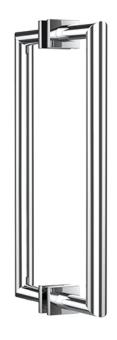


LET THERE BE**DESIGN.**

FEATURES

- Premium 304 Grade Stainless Steel
- Solid Mount Construction
- Concealed Installation Hardware
- Solid End Cap provided for side opposite to the door for a seamless look



Double Door Handle

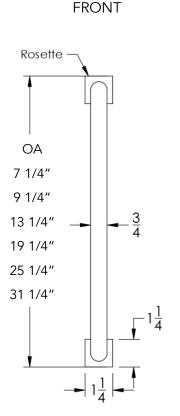
COLLECTION NAVIGATOR

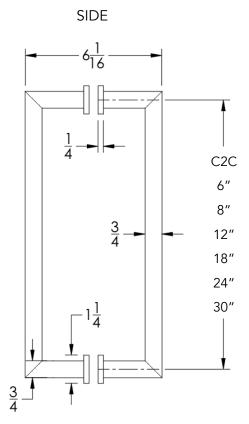
DOUBLE DOOR HANDLE

Model		Product	Finishes Available	
NAV-DSD-XX-GR Dou		uble Door Handle	Multiple finishes available. Over 23 finishes to choose from.	
finishes	Polished (-P)	Antique Copper (-ACOP)	Polished Gold (-PGLD)	
	Brushed (-B)	Polished Brass (-PBRS)	Brushed Copper (-BCOP)	
	Brushed Gold (-BGLD)	Matte White (-WHT)	Brushed Rose Gold (-BRGD)	
	Matte Black (-BLK)	Brushed Modern Bronze (-BMBRZ)	Brushed Black (-BRBLK)	
	Oil Rubbed Bronze (-ORB)	Glossy White (-GWHT)	Polished Black (-PBLK)	
	Brushed Brass (-BBRS)	Polished Rose Gold (-PRGD)	Antique Nickel (-ANKL)	
	Brushed Bronze (-BBRZ)	Unlacquered Brass (-UBRS)	Black Nickel (-NKBL)	
	Antique Brass (-ABRS)	Polished Nickel (-PNKL)		



OA	C2C	MODEL
7 1/4"	6"	NAV-DSD6-GR
9 1/4"	8"	NAV-DSD8-GR
13 1/4"	12"	NAV-DSD12-GR
19 1/4"	18"	NAV-DSD18-GR
25 1/4"	24"	NAV-DSD24-GR
31 1/4"	30"	NAV-DSD30-GR





Installation Notes: Center to center hole drilling dimension are same as mentioned in column. <u>Diameter of glass hole for installation is 1/2".</u>

Standard hardware supplied can accommodate glass thicknesses 1/4" to 1/2". Please contact us for custom hardware in case glass thickness exceeds 1/2".

Dimensions in inches

NOTE: Dimensions subject to change without notice.